## AIR CLEANER DATA: CABINET VOLTAGE/PH/HZ POWER RATING

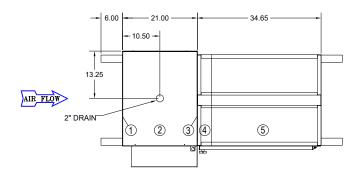
16 GA STEEL WELDED 120/1/60 200 WATTS

FAN DATA:

SUPPLIED BY OTHERS

MISCELLANEOUS DATA: PCU STATIC AT 2,000 CFM: TOTAL WEIGHT approximate:

2" WG 800 LBS



FILTER & COMPONENTS SCHEDULE:	
1. ALUMINUM MESH PREFILTER	24"X24"X1" (1)
2. ELECTRONIC CELL	24"X24"X10.75" (1)
3. ALUMINUM MESH PREFILTER	24"X24"X1" (1)
4. MERV-14 ASHRAE 52.2 PLEATED PREFILTER	24"X24"X4" (1)
5. ODOR NEUTRALIZER: EIGHT 2" TRAYS OF 144	LBS TOTAL

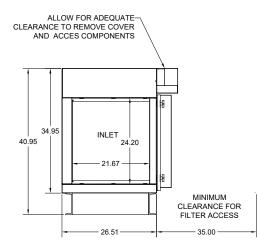
## NOTES:

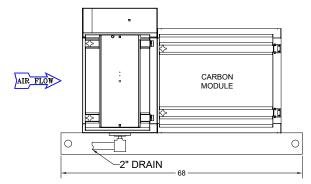
1. ALL DIMENSIONS ARE NOMINAL AND GIVEN IN INCHES

2. SKID PROVIDED BY AQE

3. FAN, FAN CONTROL, TRANSITIONS, ANSUL SYSTEM, AND RECOMMENDED DRIP-TRAY PROVIDED BY OTHERS

4. DRAIN AND POWER CONNECTIONS BY OTHERS PER LOCAL CODE







Date: Approved by:	Air Quality Engineering Phone (888) 883-3273 Fax (763) 531-9900 www. Air-Quality-Eng.com