AIR CLEANER DATA:

CABINET 16 GA STEEL WELDED

VOLTAGE/PH/HZ 120/1/60 POWER RATING 250 WATTS

PROVIDED BY OTHERS FAN DATA:

MISCELLANEOUS DATA:

2" WG PCU STATIC FOR 8,000 CFM TOTAL WEIGHT approximate: 2,200 LBS 14 GPM WATER FLOW RATE: MIN WATER PRESSURE: 25 PSI

RECOMMENDED

40 PSI WATER PRESSURE: REGULATE IF NECESSARY

MAX WATER PRESSURE:

50 PSI RECOMMENDED WASH

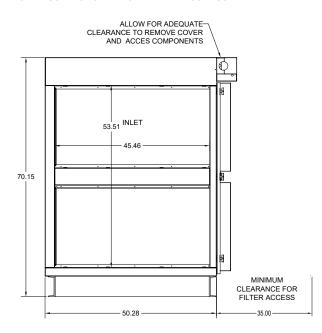
WATER TEMPERATURE: 125-160 °F

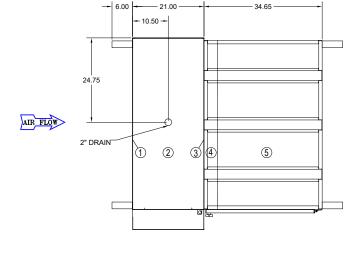
FILTER & COMPONENTS SCHEDULE:

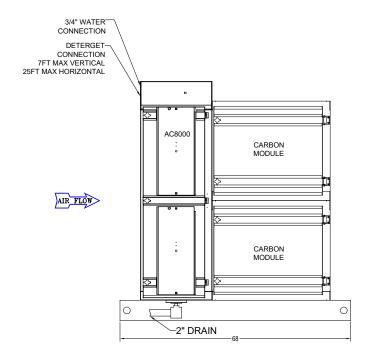
1. ALUMINUM MESH PREFILTER 24"X24"X1" (4) 24"X24"X10.75" (4) 2. ELECTRONIC CELL 3. ALUMINUM MESH POSTFILTER 24"X24"X1" (4) 4. MERV-14 ASHRAE 52.2 PLEATED PREFILTER 24"X24"X4" (4) 5. ODOR NEUTRALIZER: THIRTY TWO 2" TRAYS OF 576 LBS TOTAL

NOTES:

- 1. ALL DIMENSIONS ARE NOMINAL AND GIVEN IN INCHES
- 2. SKID PROVIDED BY AQE
- 3. FAN, FAN CONTROL, TRANSITIONS, DETERGENT TANK, ANSUL SYSTEM AND RECOMMENDED DRIP-TRAY PROVIDED BY OTHERS
- 4. WATER AND POWER CONNECTIONS BY OTHERS PER LOCAL CODE









Air Quality Engineering Phone (888) 883-3273 Fax (763) 531-9900 Date: www. Air-Quality-Eng.com Approved by: